Product data sheet

1. General description

General-purpose Zener diodes in a SOD323 (SC-76) very small Surface-Mounted Device (SMD) plastic package.

2. Features and benefits

- Non-repetitive peak reverse power dissipation: P_{ZSM} ≤ 40 W
- Total power dissipation: P_{tot} ≤ 320 mW
- Tolerance series:
 - B: approximately ±5 %
 - B1, B2, B3: approximately ±2 %
- Wide working voltage range: nominal 2.4 V to 36 V (E24 range)
- Low reverse current I_R range
- Small plastic package suitable for surface-mounted design
- PZU5.1BA 10BA: Very low dynamic impedances at low currents, very low leakage current, hard breakdown knee
- PZU-types > 10 V: Intentional minor rise of leakage current for optimized fast switching and noise reduction [Ref. AN90031]

3. Applications

General regulation functions

4. Quick reference data

Table 1. Quick reference data

Symbol	Parameter	Conditions	Min	Тур	Max	Unit
V_{F}	forward voltage	I _F = 100 mA [1]	-	-	1.1	V
P _{ZSM}	non-repetitive peak reverse power dissipation	[2]	-	-	40	W
P _{tot}	total power dissipation	$T_{amb} \le 25 ^{\circ}C$ [3]	-	-	320	mW

[1] Pulse test: $t_p \le 300 \ \mu s$; $\delta \le 0.02$

[2] $t_p = 100 \mu s$; square wave; $T_i = 25 \,^{\circ}C$ prior to surge.

[3] Device mounted on an FR4 Printed-Circuit Board (PCB), single-sided copper, tin-plated and standard footprint.

-



5. Pinning information

Table 2. Pinning

Pin	Description		Simplified outline	Symbol
1	cathode	[1]	1 2	и ПД ,
2	anode			006aaa152

[1] The marking bar indicates the cathode

6. Ordering information

Table 3. Ordering information

Type number	Package						
	Name	Description	Version				
PZU2.4BA to PZU36BA [1]	SC-76	plastic, surface-mounted package; 2 leads; 1.3 mm pitch; 1.7 mm x 1.25 mm x 0.95 mm body	SOD323				

[1] The series consists of 97 types with nominal working voltages from 2.4 V to 36 V.

7. Marking

Table 4. Marking codes

Type number	Marki	ng code	9		Type number	Mark	ing code	9	
[1]	В	B1	B2	В3		В	B1	B2	В3
PZU2.4*A	X8	-	-	-	PZU10*A	VA	VB	VC	VD
PZU2.7*A	X9	XA	XB	-	PZU11*A	VE	VF	VG	VH
PZU3.0*A	XT	XU	XV	-	PZU12*A	VK	VL	VM	VN
PZU3.3*A	XW	XX	XY	-	PZU13*A	VP	VR	VS	VT
PZU3.6*A	XZ	МС	MD	-	PZU14*A	-	-	VU	-
PZU3.9*A	ME	MF	MG	-	PZU15*A	VV	VW	VX	VY
PZU4.3*A	MM	MN	MP	MR	PZU16*A	VZ	X1	X2	Х3
PZU4.7*A	MS	MT	MU	MV	PZU18*A	X4	X5	X6	X7
PZU5.1*A	MW	MX	MY	MZ	PZU20*A	XC	XD	XE	XF
PZU5.6*A	LF	LG	LH	LK	PZU22*A	XG	XH	XK	XL
PZU6.2*A	LL	LM	LN	LP	PZU24*A	XM	XN	XP	XR
PZU6.8*A	LR	LS	LT	LU	PZU27*A	XS	-	-	-
PZU7.5*A	LV	LW	LX	LY	PZU30*A	МН	-	-	-
PZU8.2*A	LZ	CR	CS	СТ	PZU33*A	MK	-	-	-
PZU9.1*A	CU	CV	CW	CX	PZU36*A	ML	-	-	-

8. Limiting values

Table 5. Limiting values

In accordance with the Absolute Maximum Rating System (IEC 60134).

Symbol	Parameter	Conditions		Min	Max	Unit
I _F	forward current			-	200	mA
I _{ZSM}	non-repetitive peak reverse current		[1]	-	see: Table 8	
P _{ZSM}	non-repetitive peak reverse power dissipation		[1]	-	40	W
P _{tot}	total power dissipation	T _{amb} ≤ 25 °C	[2]	-	320	mW
			[3]	-	490	mW
Tj	junction temperature			-	150	°C
T _{amb}	ambient temperature			-55	+150	°C
T _{stg}	storage temperature			-65	+150	°C

- [1] t_p = 100 μ s; square wave; T_j = 25 °C prior to surge
- [2] Device mounted on an FR4 PCB, single-sided copper, tin-plated and standard footprint.
- [3] Device mounted on an FR4 PCB, single-sided copper, tin-plated, mounting pad for cathode 1 cm².

9. Thermal characteristics

Table 6. Thermal characteristics

Symbol	Parameter	Conditions	Min	Тур	Max	Unit
R _{th(j-a)}	thermal resistance from	in free air	[1] -	-	390	K/W
	junction to ambient	_	[2] -	-	255	K/W
R _{th(j-sp)}	thermal resistance from junction to solder point		[3] -	-	55	K/W

- [1] Device mounted on an FR4 PCB, single-sided copper, tin-plated and standard footprint.
- [2] Device mounted on an FR4 PCB, single-sided copper, tin-plated, mounting pad for cathode 1cm².
- [3] Soldering point of cathode tab.

10. Characteristics

Table 7. Characteristics

Symbol	Parameter	Conditions		Min	Тур	Max	Unit
V _F	forward voltage	I_F = 10 mA T_{amb} = 25 °C	[1]	-	-	0.9	V
		I _F = 100 mA T _{amb} = 25 °C	[1]	-	-	1.1	V

[1] Pulse test: $t_p \le 300 \ \mu s; \ \delta \le 0.02$

Table 8. Characteristics per type

 T_j = 25 °C unless otherwise specified

PZU xBA	Sel	Worki voltaç V _Z (V)	je	Maximum differential resistance $r_{dif}(\Omega)$				Temperature coefficient S _Z (mV/K)	capacitance C _d (pF)	Non-repetitive peak reverse current I _{ZSM} (A)
		I _Z = 5	mA	I _Z = 0.5 mA	I _Z = 5 mA			I _Z = 5 mA	f = 1 MHz; V _R = 0 V	t _p = 100 μs; square wave; T _j = 25 °C; prior to surge
		Min	Max	Max	Max	Max	V _R (V)	Тур	Max	Max
2.4	В	2.3	2.6	1000	100	50	1	-1.6	450	8
2.7	В	2.5	2.9	1000	100	20	1	-2.0	440	8
	B1	2.5	2.75							
	B2	2.65	2.9							
3.0	В	2.80	3.20	1000	95	10	1	-2.1	425	8
	B1	2.80	3.05							
	B2	2.95	3.20							
3.3	В	3.10	3.50	1000	95	5	1	-2.4	410	8
	B1	3.10	3.35	_						
	B2	3.25	3.50							
3.6	В	3.40	3.80	1000	90	5	1	-2.4	390	8
	B1	3.40	3.65							
	B2	3.55	3.80							
3.9	В	3.70	4.10	1000	90	90 3	1	-2.5	370	8
	B1	3.70	3.97							
	B2	3.87	4.10	_						
4.3	В	4.01	4.48	1000	90	3	1	-2.5	350	8
	B1	4.01	4.21	_						
	B2	4.15	4.34							
	B3	4.28	4.48	_						
4.7	В	4.42	4.90	800	80	2	1	-1.4	325	8
	B1	4.42	4.61	-						
	B2	4.55	4.75	-						
	B3	4.69	4.90	1						
5.1	В	4.84	5.37	250	60	2	1.5	0.3	300	5.5
	B1	4.84	5.04	-					300	0.0
	B2	4.98	5.20	-						
	B3	5.14	5.37	-						

Nexperia

PZUxBA series

Single Zener diodes

PZU xBA	Sel	Worki voltag V _Z (V)	e	Maximum d resistance r _{dif} (Ω)	lifferential	Revers currer I _R (nA)	nt	Temperature coefficient S _Z (mV/K)	Diode capacitance C _d (pF)	Non-repetitive peak reverse current I _{ZSM} (A)	
		I _Z = 5 mA		I _Z = 0.5 mA	I _Z = 5 mA			I _Z = 5 mA	f = 1 MHz; V _R = 0 V	t _p = 100 μs; square wave; T _j = 25 °C; prior to surge	
		Min	Max	Max	Max	Max	V _R (V)	Тур	Max	Max	
5.6	В	5.31	5.92	100	40	1000	2.5	1.9	275	5.5	
	B1	5.31	5.55								
	B2	5.49	5.73								
	B3	5.67	5.92								
6.2	В	5.86	6.53	80	30	500	3	2.7	250	5.5	
	B1	5.86	6.12								
	B2	6.06	6.33								
	В3	6.26	6.53								
6.8	В	6.47	7.14	60	20	500	3.5	3.4	215	5.5	
	B1	6.47	6.73								
	B2	6.65	6.93								
	В3	6.86	7.14								
7.5	В	7.06	7.84	60	10	500	4	4.0	170	3.5	
	B1	7.06	7.36								
	B2	7.28	7.60								
	В3	7.52	7.84								
8.2	В	7.76	8.64	60	10	500	5	4.6	150	3.5	
	B1	7.76	8.10								
	B2	8.02	8.36								
	В3	8.28	8.64								
9.1	В	8.56	9.55	60	10	500	6	5.5	120	3.5	
	B1	8.56	8.93								
	B2	8.85	9.23								
	В3	9.15	9.55								
10	В	9.45	10.55	60	10	100	7	6.4	110	3.5	
	B1	9.45	9.87]							
	B2	9.77	10.21								
	В3	10.11	10.55								
11	В	10.44	11.56	60	10	100	8	7.4	108	3	
	B1	10.44	10.88]							
	B2	10.76	11.22]							
	В3	11.10	11.56	1							
12	В	11.42	12.60	80	10	100	9	8.4	105	3	
	B1	11.42	11.90	1							
	B2	11.74	12.24	1							
	В3	12.08	12.60	1							

Product data sheet

Nexperia

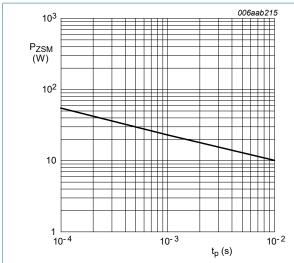
PZUxBA series

Single Zener diodes

PZU xBA	Sel	Working voltage V _Z (V)		Maximum d resistance r _{dif} (Ω)	ifferential	Revers currer I _R (nA)	ıt	Temperature coefficient S _Z (mV/K)	Diode capacitance C _d (pF)	Non-repetitive peak reverse current I _{ZSM} (A)
		I _Z = 5 ı	mA	I _Z = 0.5 mA	I _Z = 5 mA			I _Z = 5 mA	f = 1 MHz; V _R = 0 V	t _p = 100 μs; square wave; T _j = 25 °C; prior to surge
		Min	Max	Max	Max	Max	V _R (V)	Тур	Max	Max
13	В	12.47	13.96	80	10	100	10	9.4	103	2.5
	B1	12.47	13.03							
	B2	12.91	13.49							
	B3	13.37	13.96							
14	B2	13.70	14.30	80	10	100	11	10.4	101	2
15	В	13.84	15.52	80	15 50	11	11.4	99	2	
	B1	13.84	14.46							
	B2	14.34	14.98							
	B3	14.85	15.52							
16	В	15.37	17.09	80	20	50	12	12.4	97	1.5
	B1	15.37	16.01							
	B2	15.85	16.51							
	B3	16.35	17.09							
18	В	16.94	19.03	80	20 50	13	14.4	93	1.5	
	B1	16.94	17.70							
	B2	17.56	18.35							
	В3	18.21	19.03	-						
20	В	18.86	21.08	100	20	50	15	16.4	88	1.5
	B1	18.86	19.70	-						
	B2	19.52	20.39	-						
	В3	20.21	21.08	-						
22	В	20.88	23.17	100	25	50	17	18.4	84	1.3
	B1	20.88	21.77	1						
	B2	21.54	22.47							
	В3	22.23	23.17							
24	В	22.93	25.57	120	30	50	19	20.4	80	1.3
	B1	22.93	23.96							
	B2	23.72	24.78	1						
	В3	24.54	25.57							
27	В	25.1	28.9	150	40	50	21	23.4	73	1
30	В	28	32	200	40	50	23	26.6	66	1
33	В	31	35	250	40	50	25	29.7	60	0.9
36	В	34	38	300	60	50	27	33.0	59	0.8

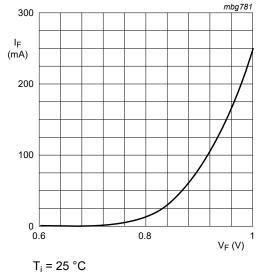
Nexperia PZUxBA series

Single Zener diodes

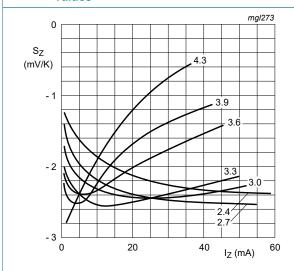


T_i = 25 °C (prior to surge)

Fig. 1. Non-repetitive peak reverse power dissipation as a function of pulse duration; maximum values

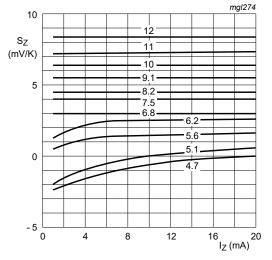


Forward current as a function of forward Fig. 2. voltage; typical values



 T_i = 25 °C to 150 °C $V_Z = 2.4 \text{ V to } 4.3 \text{ V}$

Fig. 3. Temperature coefficient as a function of working current; typical values



 T_i = 25 °C to 150 °C $V_Z = 4.7 \text{ V to } 12 \text{ V}$

Fig. 4. Temperature coefficient as a function of working current; typical values

Nexperia PZUxBA series

Single Zener diodes

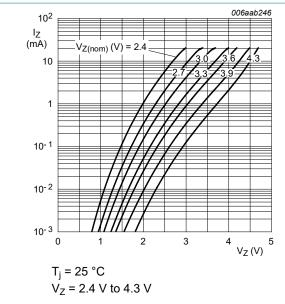


Fig. 5. Working current as a function of working voltage; typical values

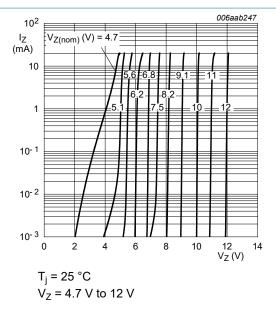
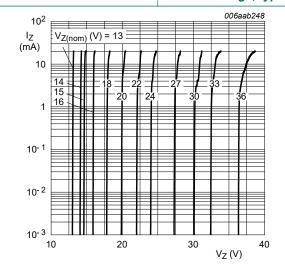


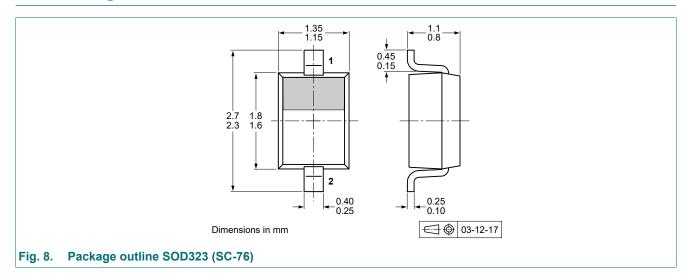
Fig. 6. Working current as a function of working voltage; typical values



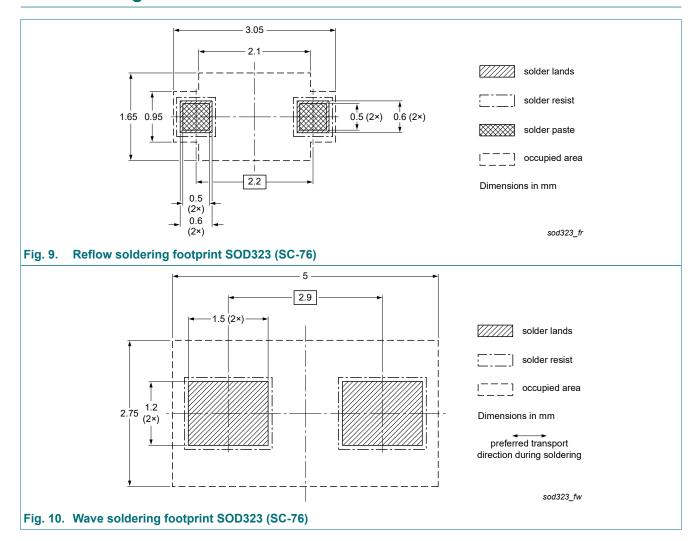
 $T_j = 25 \,^{\circ}\text{C}$ $V_Z = 13 \,^{\circ}\text{V}$ to 36 V

Fig. 7. Working current as a function of working voltage; typical values

11. Package outline



12. Soldering



13. Revision history

Table 9. Revision history

Table 9. Revision history								
Document ID	Release date	Data sheet status	Supersedes					
PZUXBA_SER v. 3	20240405	Product data sheet	PZUXBA_SER v. 2					
Modifications:	 Features and benefits: One point added Characteristics table 8: Unit changed to nA at Reverse current (I_R) starting PZU5.6BA and higher 							
PZUXBA_SER v. 2	20231012	Product data sheet	PZUXBA_SER v. 1					
PZUXBA_SER v. 1	20220810	Product data sheet	-					

14. Legal information

Data sheet status

Document status [1][2]	Product status [3]	Definition
Objective [short] data sheet	Development	This document contains data from the objective specification for product development.
Preliminary [short] data sheet	Qualification	This document contains data from the preliminary specification.
Product [short] data sheet	Production	This document contains the product specification.

- Please consult the most recently issued document before initiating or completing a design.
- [2] The term 'short data sheet' is explained in section "Definitions".
- The product status of device(s) described in this document may have changed since this document was published and may differ in case of multiple devices. The latest product status information is available on the internet at https://www.nexperia.com.

Definitions

Draft — The document is a draft version only. The content is still under internal review and subject to formal approval, which may result in modifications or additions. Nexperia does not give any representations or warranties as to the accuracy or completeness of information included herein and shall have no liability for the consequences of use of such information.

Short data sheet — A short data sheet is an extract from a full data sheet with the same product type number(s) and title. A short data sheet is intended for quick reference only and should not be relied upon to contain detailed and full information. For detailed and full information see the relevant full data sheet, which is available on request via the local Nexperia sales office. In case of any inconsistency or conflict with the short data sheet, the full data sheet shall prevail.

Product specification — The information and data provided in a Product data sheet shall define the specification of the product as agreed between Nexperia and its customer, unless Nexperia and customer have explicitly agreed otherwise in writing. In no event however, shall an agreement be valid in which the Nexperia product is deemed to offer functions and qualities beyond those described in the Product data sheet.

Disclaimers

Limited warranty and liability — Information in this document is believed to be accurate and reliable. However, Nexperia does not give any representations or warranties, expressed or implied, as to the accuracy or completeness of such information and shall have no liability for the consequences of use of such information. Nexperia takes no responsibility for the content in this document if provided by an information source outside of Nexperia.

In no event shall Nexperia be liable for any indirect, incidental, punitive, special or consequential damages (including - without limitation - lost profits, lost savings, business interruption, costs related to the removal or replacement of any products or rework charges) whether or not such damages are based on tort (including negligence), warranty, breach of contract or any other legal theory.

Notwithstanding any damages that customer might incur for any reason whatsoever, Nexperia's aggregate and cumulative liability towards customer for the products described herein shall be limited in accordance with the Terms and conditions of commercial sale of Nexperia.

Right to make changes — Nexperia reserves the right to make changes to information published in this document, including without limitation specifications and product descriptions, at any time and without notice. This document supersedes and replaces all information supplied prior to the publication hereof.

Suitability for use — Nexperia products are not designed, authorized or warranted to be suitable for use in life support, life-critical or safety-critical systems or equipment, nor in applications where failure or malfunction of an Nexperia product can reasonably be expected to result in personal

injury, death or severe property or environmental damage. Nexperia and its suppliers accept no liability for inclusion and/or use of Nexperia products in such equipment or applications and therefore such inclusion and/or use is at the customer's own risk.

Quick reference data — The Quick reference data is an extract of the product data given in the Limiting values and Characteristics sections of this document, and as such is not complete, exhaustive or legally binding.

Applications — Applications that are described herein for any of these products are for illustrative purposes only. Nexperia makes no representation or warranty that such applications will be suitable for the specified use without further testing or modification.

Customers are responsible for the design and operation of their applications and products using Nexperia products, and Nexperia accepts no liability for any assistance with applications or customer product design. It is customer's sole responsibility to determine whether the Nexperia product is suitable and fit for the customer's applications and products planned, as well as for the planned application and use of customer's third party customer(s). Customers should provide appropriate design and operating safeguards to minimize the risks associated with their applications and products.

Nexperia does not accept any liability related to any default, damage, costs or problem which is based on any weakness or default in the customer's applications or products, or the application or use by customer's third party customer(s). Customer is responsible for doing all necessary testing for the customer's applications and products using Nexperia products in order to avoid a default of the applications and the products or of the application or use by customer's third party customer(s). Nexperia does not accept any liability in this respect.

Limiting values — Stress above one or more limiting values (as defined in the Absolute Maximum Ratings System of IEC 60134) will cause permanent damage to the device. Limiting values are stress ratings only and (proper) operation of the device at these or any other conditions above those given in the Recommended operating conditions section (if present) or the Characteristics sections of this document is not warranted. Constant or repeated exposure to limiting values will permanently and irreversibly affect the quality and reliability of the device.

Terms and conditions of commercial sale — Nexperia products are sold subject to the general terms and conditions of commercial sale, as published at http://www.nexperia.com/profile/terms, unless otherwise agreed in a valid written individual agreement. In case an individual agreement is concluded only the terms and conditions of the respective agreement shall apply. Nexperia hereby expressly objects to applying the customer's general terms and conditions with regard to the purchase of Nexperia products by customer.

No offer to sell or license — Nothing in this document may be interpreted or construed as an offer to sell products that is open for acceptance or the grant, conveyance or implication of any license under any copyrights, patents or other industrial or intellectual property rights.

Export control — This document as well as the item(s) described herein may be subject to export control regulations. Export might require a prior authorization from competent authorities.

Non-automotive qualified products — Unless this data sheet expressly states that this specific Nexperia product is automotive qualified, the product is not suitable for automotive use. It is neither qualified nor tested in accordance with automotive testing or application requirements. Nexperia accepts no liability for inclusion and/or use of non-automotive qualified products in automotive equipment or applications.

In the event that customer uses the product for design-in and use in automotive applications to automotive specifications and standards, customer (a) shall use the product without Nexperia's warranty of the product for such automotive applications, use and specifications, and (b) whenever customer uses the product for automotive applications beyond Nexperia's specifications such use shall be solely at customer's own risk, and (c) customer fully indemnifies Nexperia for any liability, damages or failed product claims resulting from customer design and use of the product for automotive applications beyond Nexperia's standard warranty and Nexperia's product specifications.

Translations — A non-English (translated) version of a document is for reference only. The English version shall prevail in case of any discrepancy between the translated and English versions.

Trademarks

Notice: All referenced brands, product names, service names and trademarks are the property of their respective owners.

Contents

1.	General description	1
2.	Features and benefits	1
3.	Applications	1
4.	Quick reference data	1
5.	Pinning information	2
6.	Ordering information	2
7.	Marking	2
8.	Limiting values	3
9.	Thermal characteristics	3
10.	. Characteristics	3
11.	Package outline	9
12.	. Soldering	9
	. Revision history	
	Legal information	

For more information, please visit: http://www.nexperia.com For sales office addresses, please send an email to: salesaddresses@nexperia.com Date of release: 5 April 2024

12 / 12

[©] Nexperia B.V. 2024. All rights reserved